

DECARBONIZATION DAY 2023EUROPEAN DECARBONIZATION AS A GROWTH OPPORTUNITY

ZURICH, SWITZERLAND NOVEMBER 7TH, 2023

MILJAN GUTOVIC - HEAD OF EUROPE



EUROPEAN DECARBONIZATION AS A GROWTH OPPORTUNITY CONTENT

New CAP Group Headquarters, Milan Italy

Built with ECOPact





STRATEGY 2025 – ACCELERATING GREEN GROWTH

DELIVERING ON STRATEGY 2025 "ACCELERATING GREEN GROWTH"

BECOMING THE GLOBAL LEADER IN INNOVATIVE AND SUSTAINABLE BUILDING SOLUTIONS

GROWTH

- Rapid expansion in Solutions & Products
- Highly synergistic bolt-ons in Aggregates and Ready-mix concrete
- Expansion in most attractive
 North American market
- Growing demand for sustainable
 & innovative solutions

SUPERIOR PERFORMANCE

- Record results in 2022
- New level of sustainable Free Cash Flow generation
- Strong balance sheet with fire-power for future M&A
- Capital allocation focusing on profitable Growth & Shareholder Returns

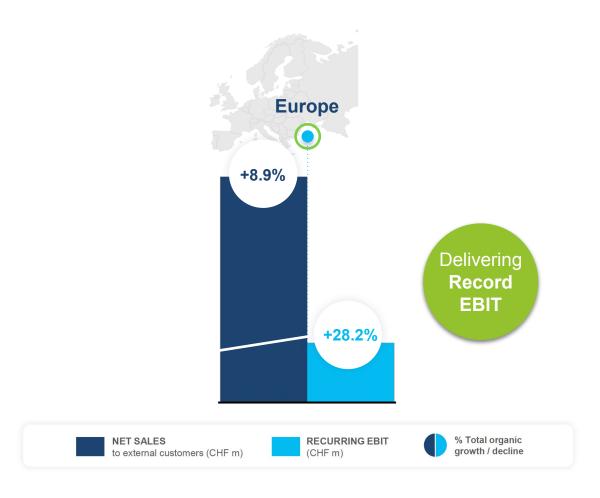
LEADER IN SUSTAINABILITY

- Accelerated reduction of CO2 per Net Sales
- Leader in low carbon products
 & solutions and circular
 construction
- Scaling up Carbon Capture projects
- The partner of choice to decarbonize building



EUROPE – RECORD RECURRING EBIT REACHING A NEW LEVEL OF PROFITABILITY

Europe - 9M 2023 Performance



Growth Enablers





ECOPact and ECOPlanet becoming multi-billion CHF brands with premium margins

* 8 Bolt-on Acquisitions in Aggregates, Ready-Mix and recycling operations

4 Value-accretive Acquisitions in Solutions & Products



REGION EUROPE'S AMBITION 2030

DECARBONIZATION UNLOCKING THE NEXT LEVEL OF PROFITABLE GROWTH

Target 2026

CHF 10+ Billion

Net Sales

CHF 1.6+ Billion EBIT

Ambition 2030

above 4%

Net Sales Organic Growth annually

above 8%

EBIT Organic Growth annually



CHF 1.1 Billion



EUROPEAN DECARBONIZATION AS A GROWTH OPPORTUNITY CONTENT

built with Susteno recycled cement





MEGA TRENDS SHAPING EUROPEAN CONSTRUCTION

TRENDS & ENABLERS SHAPING THE FUTURE OF THE CONSTRUCTION SECTOR

Trends

Enablers

Climate Change

Need for climate resilient infrastructure

Scarcity of Resources

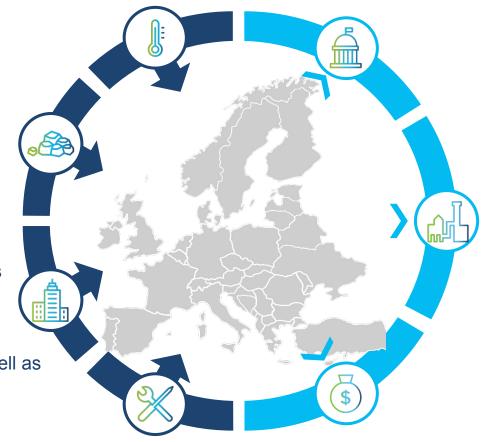
Transformation into circular economy

Urbanization

Growing cities require sustainable solutions

Sustainable Infrastructure

Demand for sustainable infrastructure as well as repair and refurbishment solutions



Regulation & Policy

Revised Building Codes EU Taxonomy Emission Trading System

Breakthrough Technology

Carbon Capture Technology
Recycling Technology
Smart Design

Government Funding

EU Innovation Fund EU Green Deal



EUROPEAN DECARBONIZATION AS A GROWTH OPPORTUNITY CONTENT

Built with ECOPact, the low-carbon concrete





LEADING PROFITABLE GROWTH

GREEN OPERATIONS

Decarbonizing Holcim from quarry to lorry



BUILDING BETTER WITH LESS

Decarbonizing construction with ECOPact and ECOPlanet



Building new from old with ECOCycle

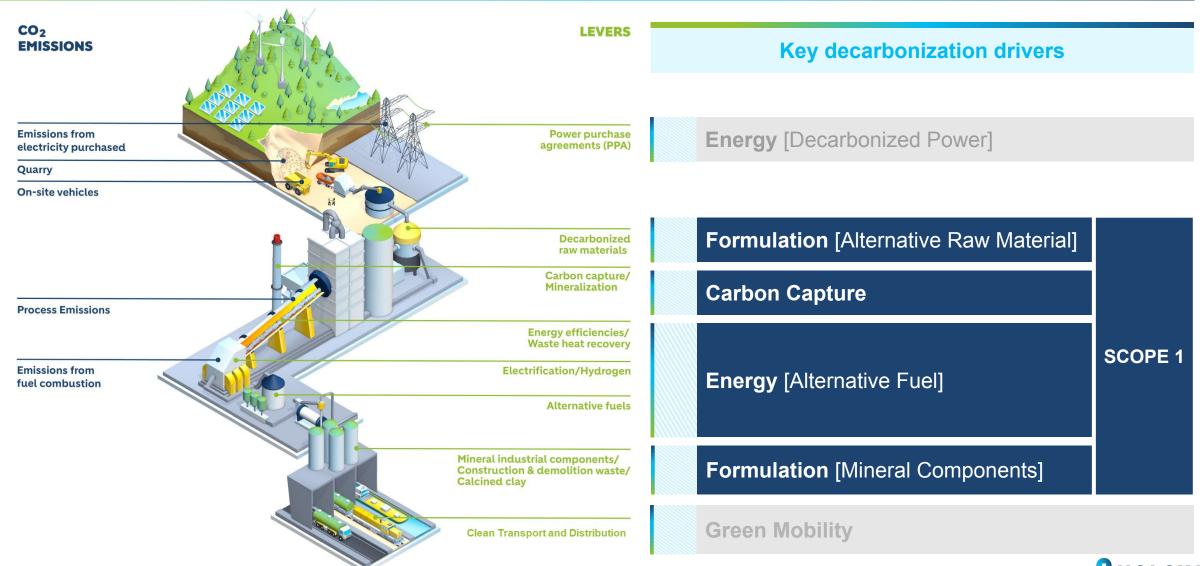


MAKING BUILDINGS SUSTAINABLE

Decarbonizing cities with sustainable Solutions & Products



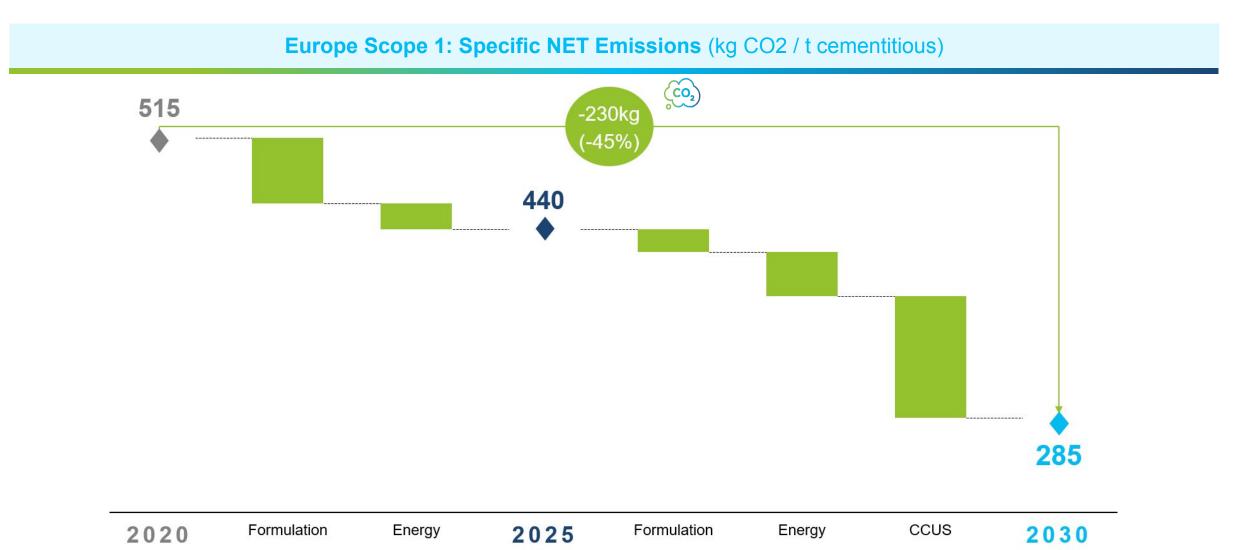
DECARBONIZING HOLCIM'S OPERATIONS FROM QUARRY TO LORRY





EUROPE - INDUSTRY-LEADING DECARBONIZATION ROADMAP

MOST AMBITIOUS CO2 REDUCTION TARGET IN THE INDUSTRY



FORMULATION IS LEADING INNOVATION FOR LOW CARBON PRODUCTS

Growth Enablers

+

Mineral Components to increase substitution of clinker in cement



Foster **Innovation** to sustain the industry **leadership position** in formulation



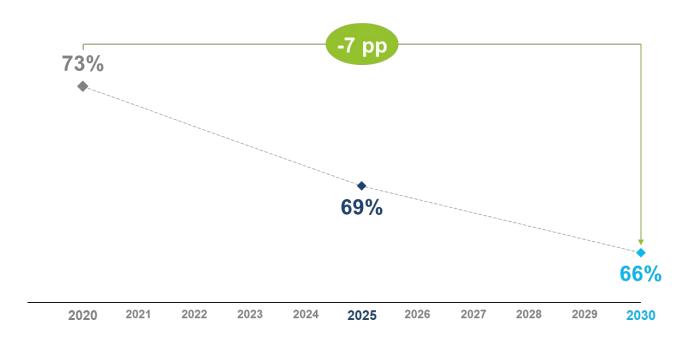
Grow EBIT margin through cost optimization



1% clinker factor reduction

implies 3 to 6 kg CO2 reduction
net per ton of cementitious materials

Clinker Factor in Europe (% clinker per ton of cement)



Mineral Components (examples):

Construction Demolition Materials

Calcined Clay

Pozzolana

Fly ash

Slag

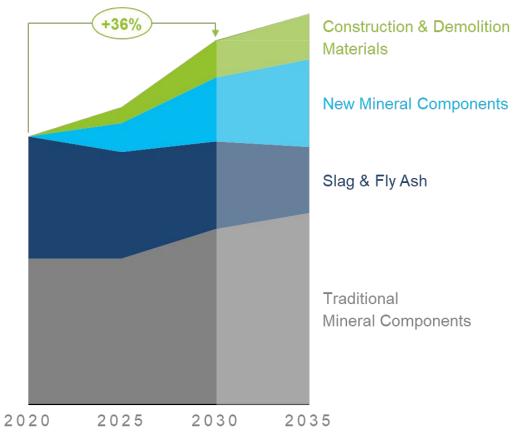
Gypsum

Limestone



FORMULATION: RISING SHARE OF INNOVATIVE MINERAL COMPONENTS

Mineral Components in Europe (million tons)



Growth Enablers

Construction Demolition Materials

Upcycling fines as cementitious material in low carbon cement

Innovative Mineral Components

Calcined Clay, Pozzolana, Reclaimed Ashes gain in significance as a component of the cement in the future

Slag & Fly Ash

After 2025, the supply of Slag and Fly Ash is expected to decrease resulting from a lower production of underlying related materials (steel/coal)

Lower volumes on the market and cost increase

Traditional Mineral Components

Limestone and Gypsum (mainly) are and will continue to be a significant share of the Mineral Components
High availability of sources and lower cost vs. clinker



ENERGY: LEADING THE TRANSITION TO ALTERNATIVE FUELS

Growth Enablers

Alternative Fuels to increase substitution of fossil fuels in the clinker production process

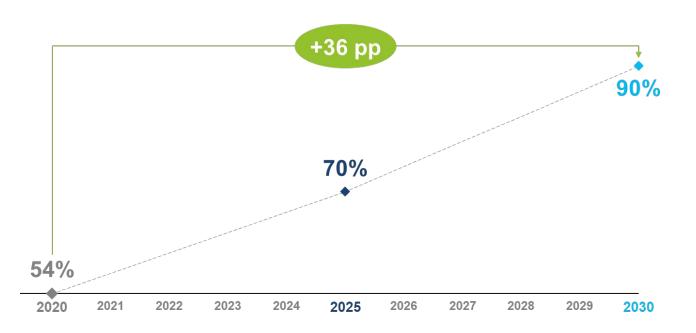
Foster **Innovation** to increase the **Biomass** content and further reduce carbon emissions

Grow EBIT margin through cost optimization

1% Thermal Substitution Rate increase

implies 2 to 4 kg CO2 reduction
net per ton of cementitious material

Thermal Substitution Rate in Europe (% vs. Traditional Fuels)

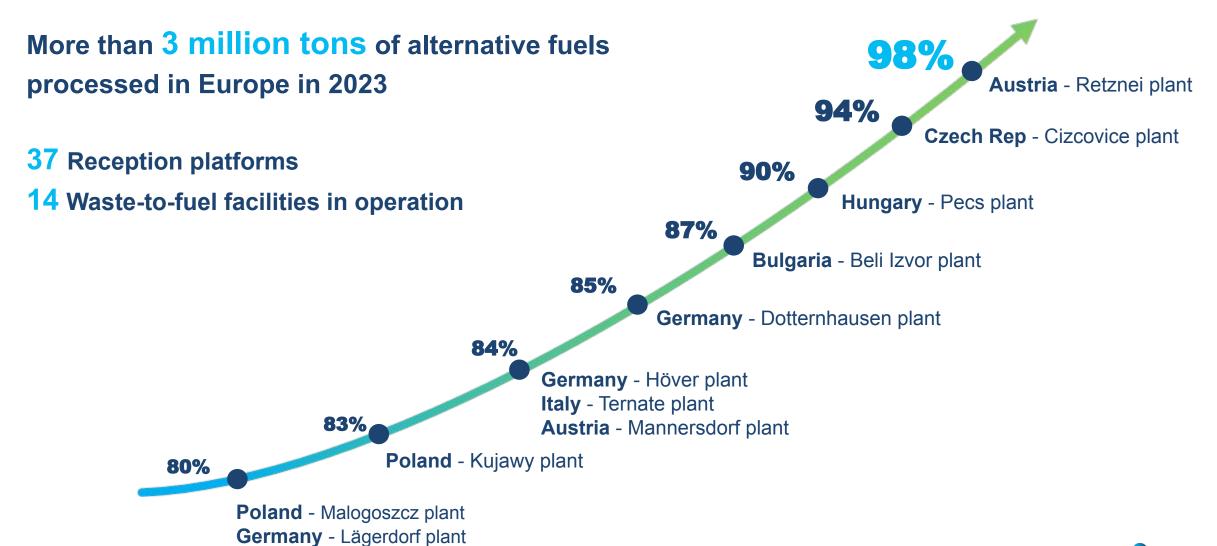


Transforming waste into energy such as:

Biomass Sewage sludge Shredded Waste Fluff Solvents Waste Oils Tires



ENERGY: ALTERNATIVE FUELS SUBSTITUTION ABOVE 80% IS ALREADY A REALITY





6 GRANTS AWARDED FOR CCUS PROJECTS BY THE EU INNOVATION FUND

EU INNOVATION FUND

6 GRANTS AWARDED FOR CARBON CAPTURE USAGE AND STORAGE (CCUS)

Carbon2Business



Lägerdorf, Germany

1.2 Mt CO₂
captured p.a. as of 2029
and utilized as industrial
raw materials

Go4ECOPlanet



Kujawy, Poland

1.2 Mt CO₂ captured p.a. as of 2027

GO4ZERO



Obourg, Belgium

1.1 Mt CO₂ captured p.a. as of 2028

KOdeCO



Koromačno, Croatia

0.4 Mt CO₂ captured p.a. as of 2028

eM-Rhône



Le Teil, France

0.2 Mt CO₂ **captured p.a. as of 2028**and utilized as E-methanol

Olympus



Milaki, Greece

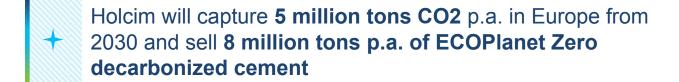
1.0 Mt CO₂ captured p.a. as of 2029



EUROPE ACCELERATING CCUS WITH 14 PROJECTS

Growth Enablers





Government funding has been secured from the EU Innovation Fund for those 6 projects

8 additional CCUS projects in development



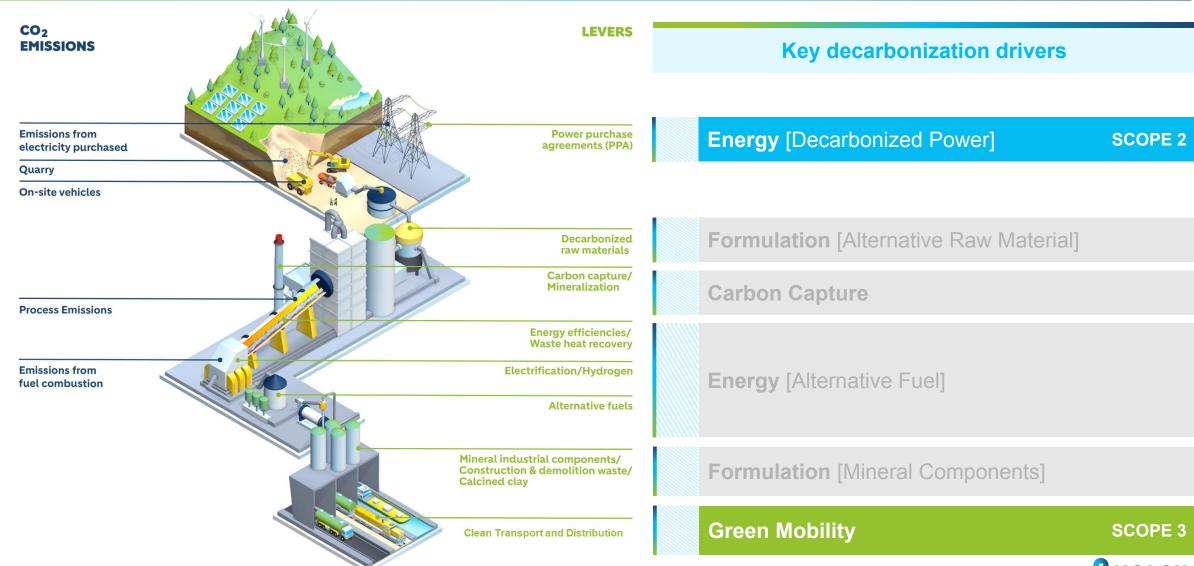
6 CCUS projects to go live before 2030



♦ 8 additional CCUS projects in development




DECARBONIZING HOLCIM'S OPERATIONS FROM QUARRY TO LORRY





ENERGY: ACCELERATING SHIFT TO DECARBONIZED POWER



Growth Enablers

- Power Purchase Agreements
- Bi-lateral **green power contracts** directly with the producer of decarbonized power
- Equity in **renewable power projects** using available space in our quarries and plant areas
- Cost competitiveness of decarbonized power vs. fossil fuels generated power



GREEN MOBILITY: WORKING ON 4 KEY LEVERS

Green Mobility in Europe



Moving to Low Emission Trucks



Dispatch Optimization



Moving to Rail & Waterways



ECO-DRIVING (Fuel Efficiency)



All measures combined drive the reduction of Scope 3 Emissions

2020

7 kg CO2 / t cementitious



2030

5 kg CO2 / t cementitious





EUROPEAN DECARBONIZATION AS A GROWTH OPPORTUNITY CONTENT

Built with ECOPact green concrete with 64% lower C





CIRCULARITY AS A DRIVER OF PROFITABLE GROWTH

EUROPE IS LEADING THE SHIFT TO CIRCULAR CONSTRUCTION





Growth Enablers



More than 6 million tons of recycled construction demolition materials in 2023E

More than 1'000 truck loads per day in Europe today

83 recycling sites operating across Europe today



CIRCULARITY AS A DRIVER OF PROFITABLE GROWTH

ECOCYCLE: LEADER IN UPCYCLING CONSTRUCTION DEMOLITION MATERIALS IN EUROPE

Growth Enablers

Accelerating Circular Construction by 2030:

- 150 ECOCycle circular technology platforms in operation
- Recycling 20 million tons
 of Construction Demolition Materials

Invest in advanced technology

Deploy advanced crushing to reduce by **up to 40%** the CO2 footprint of cement

Develop new standards

Lead engagement & advocacy to evolve building norms

Construction and Demolition Materials (CDM) in Europe





EUROPEAN DECARBONIZATION AS A GROWTH OPPORTUNITY CONTENT





MEETING CUSTOMERS' SUSTAINABILITY NEEDS

FAST GROWING MULTI-BILLION BRANDS DELIVERING PREMIUM MARGINS








ECOPLANET

A "Two-Billion" Brand in 2023

19% of Group Cement
Net Sales in 9M 2023

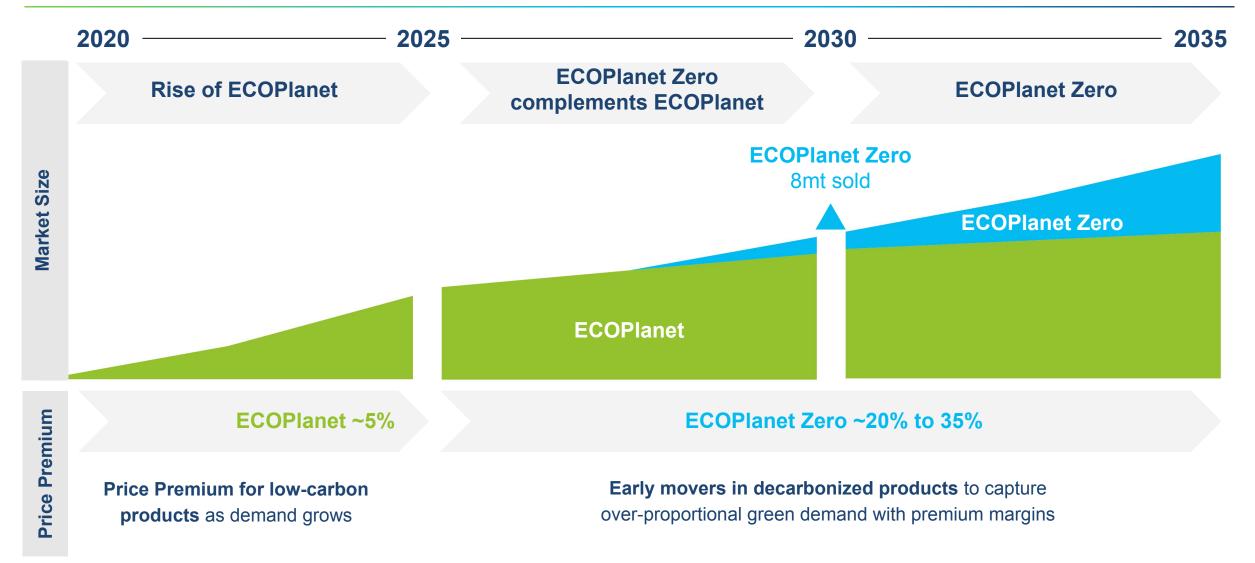






MEETING CUSTOMERS' SUSTAINABILITY NEEDS

GREEN PRICE PREMIUM BECOMES PROFITABILITY DRIVER IN EUROPE





EUROPEAN DECARBONIZATION AS A GROWTH OPPORTUNITY CONTENT

Built with Holcim's innovative building solutions





EXPANDING SOLUTIONS & PRODUCTS IN EUROPE

FROM ADVANCED MORTARS TO ROOFING



Technologies and innovation offering sustainable and energy efficient solutions



Growing and resilient demand from repair and refurbishment




High profitability through system and specification selling



Excellent brand recognition with long-lasting customer loyalty



Attractive margins, high returns and high cash conversion



Roofing

From commercial flat roofs to residential roofs



Insulation

Thermal insulation systems for energy efficiency & green retrofitting



Tile adhesives

Advanced systems, decorative and functional



Facade

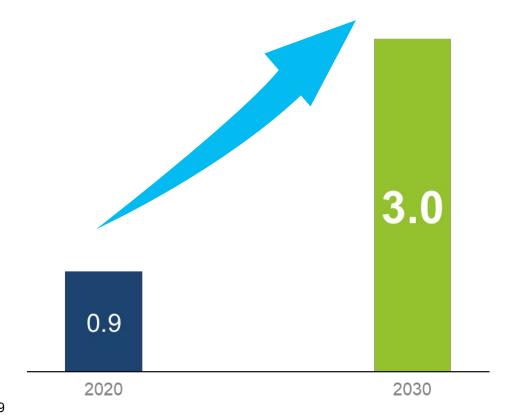
Internal and external wall systems from decoration to protection



SUSTAINABLE SOLUTIONS & PRODUCTS

GROWING OVER PROPORTIONALLY WITH INNOVATIVE PRODUCT PORTFOLIO

Net Sales Ambition in Europe (CHF billion)



Growth Enablers

Regulatory push towards thermal efficiency & insulation will increase demand

Government funding for sustainable repair and renovation

Organic growth in current segments with more specialized solutions & products

M&A activity to further accelerate growth around Holcim's iconic brands



EUROPEAN DECARBONIZATION AS A GROWTH OPPORTUNITY CONTENT

Built with DYNAMax, the ultimate performance concrete





REGION EUROPE'S AMBITION 2030

DECARBONIZATION UNLOCKING THE NEXT LEVEL OF PROFITABLE GROWTH

Target 2026

CHF 10+ Billion

Net Sales

CHF 1.6+ Billion EBIT

Ambition 2030

above 4%

Net Sales Organic Growth annually

above 8%

EBIT Organic Growth annually



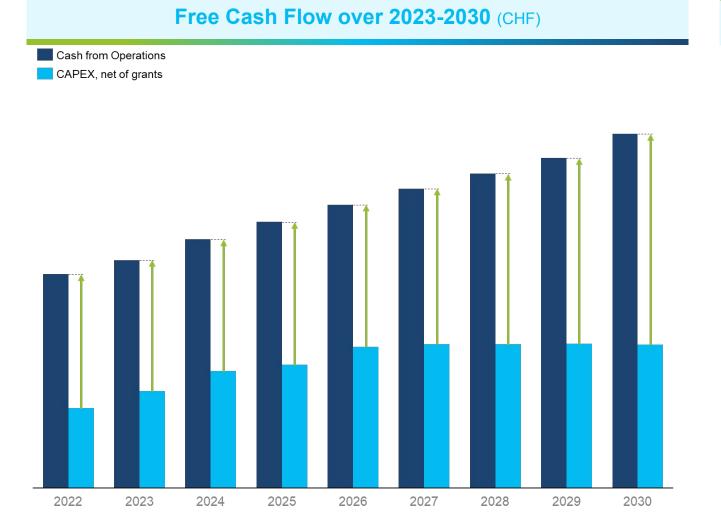
Net Sales

CHF 1.1 Billion



EUROPE DECARBONIZATION ROADMAP

INCREASING PROFIT MARGINS AND HIGH CASH GENERATION



Cash Generation and Capex



Increasing profit margins and high cash generation

Around 70% of total CAPEX 2023-2030 is taxonomy-aligned invested to execute the full decarbonisation roadmap



- 1/3 to grow & decarbonize formulation, energy and process
- 2/3 for CCUS projects
 (top 6 projects in execution and 8 anticipated projects)



LEADING PROFITABLE GROWTH

GREEN OPERATIONS

Decarbonizing Holcim from quarry to lorry

285kg

of Scope 1 emissions by 2030



>60%

reduction of Scope 1 and 2 CO2 per Net Sales 2020-2030

BUILDING BETTER WITH LESS

Decarbonizing construction with ECOPact and ECOPlanet

>50% of Net Sales by 2030

CIRCULAR CONSTRUCTION

Building new from old with ECOCycle

20 million tons of recycled construction demolition materials by 2030



MAKING BUILDINGS SUSTAINABLE

Decarbonizing cities with sustainable Solutions & Products

CHF 3bn in Net Sales by 2030



EUROPEAN DECARBONIZATION AS A GROWTH OPPORTUNITY

INDUSTRY-LEADING DECARBONIZATION ROADMAP DRIVING PROFITABLE GROWTH



Driving Profitable Growth in Europe with CHF 10+ Billion Net Sales and CHF 1.6+ Billion EBIT by 2026 with increasing EBIT Margins driven by Decarbonization



Industry-leading Decarbonization delivering **above 60% Reduction** of CO2 per Net Sales from 2020 to 2030



Largest Number of EU-Funded CCUS Projects to Capture 5 Million Tons of CO2 p.a. by 2030 and 8 Further Projects ahead, all with High Return on Investment



Fast-growing Multi-billion Brands ECOPact and ECOPlanet meeting Customers' Sustainability Needs and driving Profitable Growth



Making Circularity a Driver of Profitable Growth with **150 ECOCycle®** Technology Platforms **Recycling 20 Million Tons of Construction Demolition Materials** p.a. by 2030



DISCLAIMER

By accessing this presentation (and the information contained herein), you agree to be bound by and liable for breach of the following terms and conditions:

The presentation (and the information contained herein) is provided to you by Holcim Ltd ("Holcim") or any of its subsidiaries or affiliates (together with Holcim, collectively, the "Holcim Group") on a confidential basis. You hereby undertake, unconditionally and without any limitation or restriction (i) not to disclose, (re-)distribute, pass on and or make available, whether directly or indirectly, all or part of the presentation (and the information contained herein) to any third-party (including, but not limited to, the press) and (ii) not to publish or reproduce all or part of the presentation (and the information contained herein).

In providing this presentation (and the information contained herein), no legal entity of the Holcim Group undertakes any obligation to (i) provide you with access to any additional information, (ii) to update the information contained herein or any additional information or (iii) to correct any inaccuracies in the information contained herein, which may become apparent.

This presentation does not constitute, or form part of, any offer or invitation to (i) sell or issue, or any solicitation of any offer to purchase or subscribe for, any securities of any legal entity of the Holcim Group, or (ii) to enter into any contract, agreement or commitment whatsoever with any legal entity of the Holcim Group.

Neither this presentation (nor the information contained herein), nor any part of it, (i) constitutes investment advice, and/or (ii) should form the basis of, or be relied on in connection with, any purchase, sale or subscription of any securities of any legal entity of the Holcim Group and/or (ii) should be relied on in connection with any contract, agreement or commitment whatsoever.

The information contained herein has been obtained from sources believed by Holcim to be reliable. Whilst all reasonable care has been taken to ensure that the information stated herein is accurate and that the opinions and expectations contained herein are fair and reasonable, neither have been independently audited, reviewed and/or verified and no representation or warranty, expressed or implied, is or will be made by any legal entity of the Holcim Group with respect to the fairness, completeness, correctness, reasonableness or accuracy of any information, opinions and/or expectations contained herein. In particular, certain of the financial information contained herein has been derived from sources such as accounts maintained by management of Holcim in the ordinary course of business, which have not been independently verified or audited and may differ from the results of operations presented in the historical audited financial statements of Holcim and/or any other legal entity of the Holcim Group.

No legal entity of the Holcim Group, nor any of their respective directors, officers, managers, employees, consultants, advisers, agents or representatives shall have any liability whatsoever (in negligence or otherwise) for any loss or damage howsoever arising from any use of this presentation (and the information contained herein), or any action taken by you or any of your directors, officers, managers, employees, consultants, advisers, agents or representatives on the basis of this presentation (and the information contained herein) or otherwise arising in connection therewith.

This presentation (and the information contained herein) may contain forward-looking statements, estimates and projections. All statements herein, other than statements of historical fact, are forward-looking statements, including, but not limited to, forward-looking statements regarding the Holcim Group's business and earnings performance, which are based on Holcim's management's current plans, estimates, forecasts and expectations. These forward-looking statements are subject to a number of assumptions and entail known and unknown risks and uncertainties, which may cause actual results, performance and developments to differ materially from any expected results, performance and developments expressed or implied by such forward-looking statements. Forward-looking statements contained in this presentation regarding past trends or activities should not be taken as a representation and/or warranty that such trends and activities will continue in the future. Although Holcim believes that the estimates and projections reflected in the forward-looking statements are reasonable, they may prove materially incorrect, and actual results may materially differ. As a result, you should not rely on any forward-looking statements. No legal entity of the Holcim Group undertakes any obligation to update or revise any forward-looking statements in the future or to adjust them in line with future events or developments, except to the extent required by applicable law.



HOLCIM